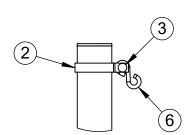
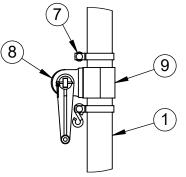
PART NUMBER	DESCRIPTION	
W2214GPOST	2-7/8" O.D. GAME POST AND CAP	2
VCIBB278	2-7/8" BRACE BAND	8
HWCB5161	5/16"-18 x 1" CARRIAGE BOLT	8
HWFLWA516	5/16" USS FLAT WASHER	10
HWLN516	5/16"-18 LOCK NUT	8
HWSH516212	5/16" x 2-1/2" S-HOOK	6
LA-VCIPULLEY1	GAME POST PULLEY	2
8321NT	NET TIGHTENER WITH REMOVABLE HANDLE	1
CINETCOL278	ADJUSTABLE NET COLLAR	1
HWSC3858	3/8"-16 x 5/8" SET SCREW	1
HWHB51634	5/16" x 3/4" HEX BOLT	2
	W2214GPOST VCIBB278 HWCB5161 HWFLWA516 HWLN516 HWSH516212 LA-VCIPULLEY1 8321NT CINETCOL278 HWSC3858	W2214GPOST 2-7/8" O.D. GAME POST AND CAP   VCIBB278 2-7/8" BRACE BAND   HWCB5161 5/16"-18 x 1" CARRIAGE BOLT   HWFLWA516 5/16" USS FLAT WASHER   HWLN516 5/16"-18 LOCK NUT   HWSH516212 5/16" x 2-1/2" S-HOOK   LA-VCIPULLEY1 GAME POST PULLEY   8321NT NET TIGHTENER WITH REMOVABLE HANDLE   CINETCOL278 ADJUSTABLE NET COLLAR   HWSC3858 3/8"-16 x 5/8" SET SCREW

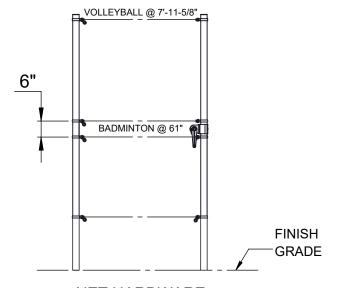






DETAIL A

DETAIL B



INSTALL THE POSTS IN  $\phi$  18" x 24" DEEP CONCRETE FOOTINGS OR POST SLEEVES. THE TOPS OF THE POSTS ARE 8'-6" ABOVE THE FINISH GRADE.

NET HARDWARE DETAIL/ELEVATION

ATHLETIC MFG. CO.	Date:	4/25/23	PRODUCT NAME	
	Rev:		STANDARD COMBO NET POST	
	Drawn:	CW	MODEL NO.	
			2214-00SC-SPEC	
	Sheet:	1 of 1		